

# Ashlar-Vellum Channel Partner Newsletter March 2007

#### v8 News

#### Cobalt, Xenon & Argon

At this writing, Cobalt, Xenon and Argon v8 are still in development. It looks likely that they will go to the beta test team about the first of April.



### **New Disk Art**

Our crack graphics department has initiated the design of new disk art for the v8 releases. The



#### **New Price Lists**

Attached to this email are PDFs and an Excel spreadsheet of the new price lists. The upgrade section is organized slightly differently from the old price list. This one lists them in descending order of price, which generally means that the upgrades from older versions are at the top of the category.



#### Graphite

Graphite v8 SP0 is now in "release candidate" status. This means that if we don't find anything that will "stop ship" it looks hopeful that the

software will be ready to post for download release to the general public around the end of the month. Support for Intel Mac and QT will not be implemented until SP1.

gray swish moves to the side and coordinates nicely with the v8 splash screens.



Product Type Product Description		Prod Code List 3-Pack List				ok List		10-Pack List	
New Licenses									
Cobalt.v8	8000	4,995.00	8070	13,995.00	8105	22,045.00	8140	41,645.00	
Xenon.v8	8001	3,995.00	8071	11,245.00	8106	17,645.00	8141	33,245.00	
Graphite.v8	8002	1,495.00	8072	4,095.00	8107	6,445.00	8142	12,145.00	
Argon.v8	8003	1,295.00	8073	3,445.00	8108	5,395.00	8143	10,195.00	
Ashlar Subscription Advantage Program									
Cobult ASAP COM 1Yr	8004	1.387.00	8074	3.895.00	8109	6.095.00	8144	11,445.00	
Xenon ASAP COM 1Yr	8005	997.00	8075	2,695.00	8110	4,345.00	8145	8,145.00	
Cobalt ASAP COM Restart	8007	747.00	8077	2,145.00	8112	3,395.00	8147	6,295.00	
Xenon ASAP COM Restart	8008	617.00	8078	1,795.00	8113	2,795.00	8148	5,195.00	
Graphite ASAP COM 1Yr	8006	497.00	8076	1,345.00	8111	2,095.00	8146	3,795.00	
Graphite ASAP COM Restart	8009	247.00	8079	745.00	8114	1,145.00	8149	2,145.00	
Cobalt ASAP COM 1Mo	8010	117.00	8060	345.00	8115	545.00	8150	995.00	
Xenon ASAP COM 1Mo	8011	87.00	8081	245.00	8116	395.00	8151	745.00	
Graphite ASAP COM 1Mo	8012	43.00	8062	145.00	8117	195.00	8152	345.00	
Upgrade Cobalt									
Cobalt v5/6 to Cobalt v8.COM	8013	1,895.00	8063	5,295.00	8118	8,345.00	8153	15,695.00	
Cobalt.v7 to Cobalt.v8	8014	1,295.00	8084	3,645.00	8119	5,746.00	8154	10.845.00	
Upgrade Xenon									
Xenon.v5/6/7 to Cobalt.v8.COM	8015	1.595.00	8085	4.445.00	8120	6.995.00	8155	13.145.00	
Xenon v5/6 to Xenon v6.COM	8016	1,395.00	8066	3,845.00	8121	6.095.00	8156	11,445.00	
Xenon vill to Cobalt vill COM	8018	1,295.00	8068	3 645.00	8123	5745.00	8158	10,845,00	
Xenon.v7 to Xenon.v8	8017	995.00	8087	2,795.00	8122	4,395.00	8157	8,295.00	
Upprade Solids or 3Dv3+									
Solida/3Dv3+ to Cobalt_v8.COM	8019	2,195.00	0000	5.995.00	8124	9,445.00	8159	17.845.00	
Solida/3Dv3+ to Xeron v8.COM	8020	1.695.00	8090	4,495.00	8125	7,195.00	8160	13.595.00	
Upgrade Graphite (See "Upgrade Vellum Produc									
Graphite v8 to Cobalt v8	8280	3,495,00		9.945.00	8286	15,645,00		29,545,00	
Graphite ve to Cobalt ve Graphite ve to Xenon ve	8280	2,495,00	8285	7.095.00	8280	15,645.00	8288	21.045.00	
Graphite.v8 to Adribit.v8	8031	515.00		1,445.00	8136	2,195.00	8171	4.245.00	
Upgrade Argon	6031	010.00	0101	1,445.00	0130	2,190.00	01/1	4,245.00	
Argon.v5/6/7 to Cobalt.v8.COM	8021	4,495.00	8091	12,745.00	8126	20,095.00	8161	37,845.00	
Argon.v8 to Cobalt.v8.COM	8025	3,795.00	8095	10,745.00	8130	16,945.00	8165	31,895.00	
Argon.v5/6/7 to Xenon.v8.COM Argon.v6 to Xenon.v8.COM	8022	3,495.00	8092	9,895.00	8127 8131	15,595.00	8162 8166	29,345.00 23.395.00	
Argon v6 to Xenon v6.COM Argon v6/6 to Argon v8	8025	2,795.00	8096	7,895.00	8131	2,945.00	8165	23,395.00	
Argon voie to Argon ve Argon v7 to Argon ve	8024	495.00	8094	1,045.00	8129	2,945.00	8164	4.045.00	
Upgrade Vellum Product (legacy Graphite, Vellu					0 (29	2,140.00	0104	4,045,00	
Graphite/Vel 3D/2D/Draft to Cobalt.v8	8027	3,995.00		11,245.00	8132	17,646.00	8167	33,245.00	
Graphite/Vel 3D/2D/Draft to Xenon.v8	8028	2,995.00	8098	8,395.00	8133	13,145.00	8168	24,745.00	
Graphite/Vel 3D/2D/Draft to Graphite.v8	8029	695.00		1,895.00	8134	2,895.00	8169	5,395.00	
Upgrade Graphite (serial number descended fro									
Graphite.via 3+ to Cobalt.v8.COM	8033	2,395.00	8103	6.545.00	8138	10,345.00	8173	19,545.00	
Graphite.via 3+ to Xenon.v8.COM	8034	1,495.00	8104	3,995.00	8139	6,295.00	8174	11,895.00	





#### **Training Becker & Mayer!**

This month Ashlar-Vellum product manager, Greg Morgan and president Robert Bou trained eight new Xenon users at Becker & Mayer! in the Seattle area. Becker & Mayer! is one of the largest book producers of non-fiction books for adults and children in the United States. Their full line of book-andtoy juvenile products incorporate plastics, electronics and other materials. Becker & Mayer! is particularly proud of their SmartLab series of fun science books for children ages 8 to10.

Xenon v8 SP2 performed almost flawlessly. Robert and Greg attribute this not only to the software, but also to the fact that all of the training files used were updated to use the net surface tool only where appropriate, avoiding the dreaded "ACIS Error Monster." During the three-day session, Rob and Greg were also finally able to witness the intermittent disappearance of the Undo command, which has troubled several users but has never been reproduced in our offices. A work around for the problem was devised and appears below.



Robert Bou, far left, and Greg Morgan, second from right, with the razor sharp design team using Xenon at Becker & Mayer!



# Can't Do Undo?

A few users have reported the intermittent disappearance of the Undo function in Cobalt, Xenon or Argon. The function performs normally, then suddenly is grayed out in the menu and the normal shortcut keys (Ctrl+Z or #+Z) no longer work. Having finally witnessed this during the Becker & Mayer! training, the Ashlar-Vellum team now has some clues on how it occurs and how to fix it. In the meantime, the easiest work around is simply to:

- Program another shortcut to the Undo function.
- Undo the latest change.
- Save the files.
- End the drawing session.
- Restart the software.

Upon starting the software again, Undo works normally.

The above is a different problem then when Undo does not work at all. When this is the problem it is because the read/write privileges are not set correctly for the folder where the temporary undo file is stored.



# **ISO Master DVDs for Manufacturing**

If you're an international distributor who manufactures Ashlar-Vellum CDs for delivery to the customer, new ISO DVDs are on their way to you. The files can also be found in the secure section of the Resource Library.

Need to know more about burning ISO files onto a CD? There's a great overview by Trip Bauer of Westwood College Online at <u>http://www.woltechhelp.com/</u> knowledgebase/default.asp?ID=9

In brief, he says:

This [ISO] file is an image of the original disk - a copy of how all the bits are arranged on the original disk. Properly burning this file to a CD will produce a disk identical to one you would buy [from a manufacturer].

#### Q1 Design Explorer

The first quarter edition of the *Design Explorer* was sent to English-speaking customers around the world this week in 8 1/2 x 11 and A4 formats. Some important questions and answers from our knowledgebase are included, such as measuring distances, checking object information, converting from metric to inches and moving objects between layers. Two new success stories and updates on the v8 releases also appear.

Burning an ISO image is different than burning a data CD or music CD. While it is not a .zip file, think of it as similar in nature: many small files combined into one easy to transport file. You download one file, if you burn it as a regular data CD, you will be copying that same single file. By burning it properly, you essentially "unpack" the file into its original format. So, instead of winding up with one file on a disk, you have many smaller files on it just as a retail version would be formatted. Some CD burning software

can detect and perform this different process automatically; however, many do not.

There are many websites with information on how to properly burn ISOs using each type of software. The best resource is often found in the "Help" section of the burning software that came with your computer and/or CD or DVD burner.

More information and resources for additional help are included on the Westwood College site.





#### Tear-off Menu Movie for Cobalt, Xenon and Argon

Cobalt, Xenon and Argon v8 will all include a dotted line at the top of their pull-down menus. Click on that dotted line to "tear off" the menu, then resize it and drag it to a convenient location. The menu stays open, ready to use, until the box is clicked to close it. This is especially useful for the Verify, Planes, PhotoRender and Edit menus.

To view a movie showing the tear-off menus in action go to <u>http://ftp.ashlar.com/private/</u> CobaltTearOffMenuItems.mov.

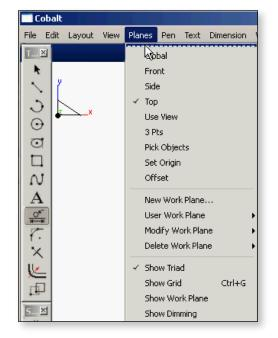
# Infrastructure Upgrade

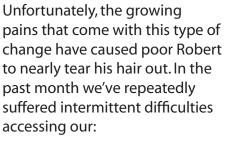
If you've noticed anomalies while communicating with Ashlar-Vellum in the past month it's because we're moving all of our servers to a remote co-location here in Texas. This will offer a number of advantages including:

- Greater bandwidth for faster downloads.
- Greater bandwidth for incoming customer files to technical support.
- Remote log-in for the telephone system.
- Increased business continuity against theft, fire, data loss and other calamities.
- Improved performance for the Resource Library.


Please note, this movie was made using alpha v8 software and does not yet show the new icons and menu names used in v8.

This feature will also be implemented in Graphite v8 SP1 sometime mid year.





- Website.
- Download links.
- Mail server.
- Support Suite.
- Customer database.



Server location changes have caused Robert Bou much frustration and possible loss of hair this month.

Copyright Ashlar Incorporated<sup>®</sup> dba Ashlar-Vellum<sup>™</sup> CPNEWS0703. All Rights Reserved. E-mail info@Ashlar.com

Indicated trade names and marks are property of Ashlar Incorporated. All other names and marks are the property of their respective owners. For complete information see www.ashlar-vellum.com/trademarks.